UTC IMT2A

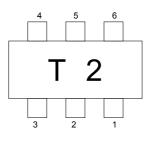
DUAL TRANSISTORS

GENERAL PURPOSE DUAL TRANSISTOR

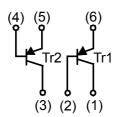
FEATURES

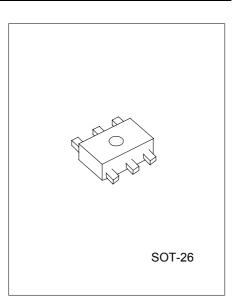
*Two 2SA1037 chips in a SMT package

MARKING



EQUIVALENT CIRCUITS





PIN 1 : Collector (1)) PIN 4 : Base (2)
PIN 2 : Base (1)	PIN 5 : Emitter (2)
PIN 3 : Collector (2)	PIN 6 : Emitter (1)

ABSOLUTE MAXIMUM RATINGS (Ta=25°C)

PARAMETER	SYMBOL RATING		UNIT	
Collector-Base Voltage	V _{CBO}	-60	V	
Collector-Emitter Voltage	V _{CEO}	-50	V	
Emitter-Base Voltage	V _{EBO}	-6	V	
Collector Current	lc	150	mA	
Collector Power Dissipation (total)	Pc	300 (note)	mW	
Junction Temperature	Tj	150	°C	
Storage Temperature	TSTG	-55~+150	۵°	

Note: 200mW per element must not be exceeded.

UTC UNISONIC TECHNOLOGIES CO. LTD 1

QW-R215-003,A

DUAL TRANSISTORS

ELECTRICAL CHARACTERISTICS (Ta=25°C)

PARAMETER	SYMBOL	TEST CONDITIONS	MIN	TYP	MAX	UNIT
Collector-Base Breakdown Voltage	ВУсво	Ic= -50μA	-60			V
Collector-Emitter Breakdown Voltage	BVCEO	Ic= -1mA	-50			V
Emitter-Base Breakdown Voltage	ВVево	IE=-50μA	-6			V
Collector Cut-Off Current	Ісво	Vcb= -60V			-0.1	μ A
Emitter Cut-Off Current	lево	VEB= -6V			-0.1	μ A
Collector-Emitter Saturation Voltage	VCE(sat)	lc / IB = -50mA/-5mA			-0.5	V
DC Current Transfer Ratio	hFE	VCE= -6V,Ic= -1mA	120		560	
Transition Frequency	fr	VCE=-12V,IE=2mA,f=100MHz		140		MHz
		(note)				
Output Capacitance	Cob	VCB= -12V,IE=0mA,f=1MHz		4	5	pF

Note: Transition frequency of the device.

CLASSIFICATION OF hFE

RANK	Q	R	S			
RANGE	120-270	180-390	270-560			

UTC assumes no responsibility for equipment failures that result from using products at values that exceed, even momentarily, rated values (such as maximum ratings, operating condition ranges, or other parameters) listed in products specifications of any and all UTC products described or contained herein. UTC products are not designed for use in life support appliances, devices or systems where malfunction of these products can be reasonably expected to result in personal injury. Reproduction in whole or in part is prohibited without the prior written consent of the copyright owner. The information presented in this document does not form part of any quotation or contract, is believed to be accurate and reliable and may be changed without notice.

UTC UNISONIC TECHNOLOGIES CO. LTD ²

QW-R215-003,A